
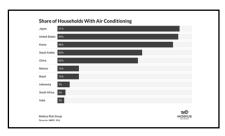


%
Renewables
by Country
(2017-2022)

Power By Any Means					
	Coal Produ	uction and power Generati-	on in selected Countrie	s s	
	Coal Production 2022 (million tons)	capacity (GW), including	Percentage of power generated from coal- fired capacity	Mining population	Planned coal- fired power capacity (GW
China	4,560	1,451	61%	1,500,000	1
India	911	241	75%	337,400	53
Indonesia	687	40.65	43%	159,000	18
Sount Africa	226	45.62	74%	91.000	

4 5 6




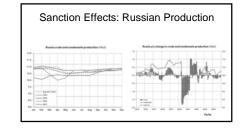





7 8 9




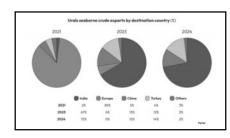





10 11 12

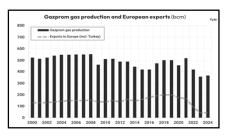


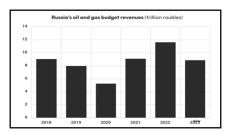




13 14 15







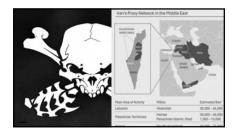
16 17 18



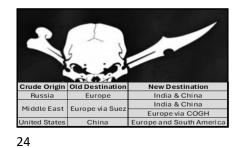




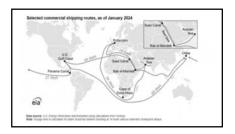
19 20 2

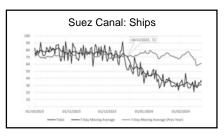


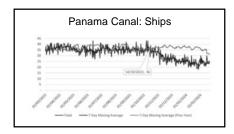




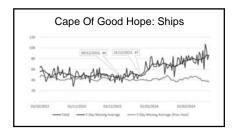
22 23 24








25 26 27

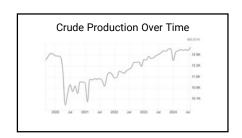


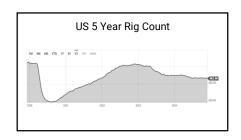





28 29 :

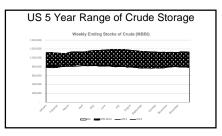


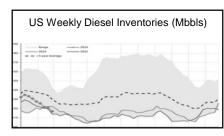




31 32 33

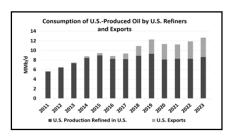


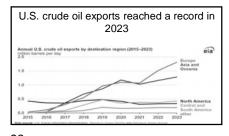




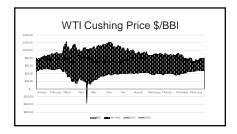
34 35 36


37

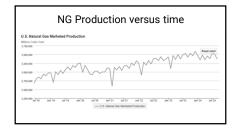




38 39








40 41 42








43 44 45

What Sain Season Stripe


- Primer Content - Wider (107) - Surver (13 -






46 47 48









49 50 5

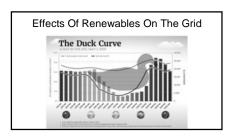


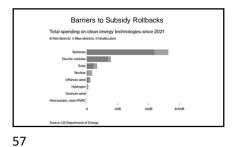


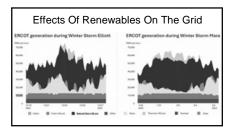



52 53 54

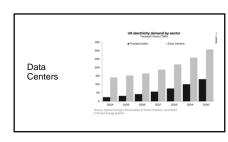




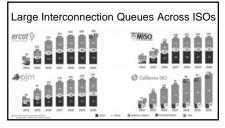










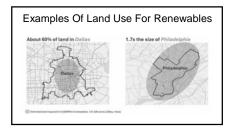
58 59 60

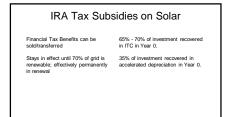







61 62 63

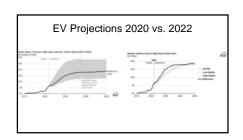






64 65 6







67 68 69









70 71 72



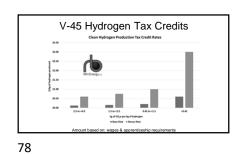




73 74 7

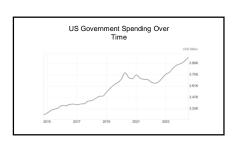


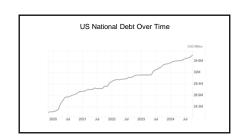




76 77 78







79 80 81



Tariffs
Positives

Negatives

Short term GDP growth due to inventory purchases


Short term increased cost for consumer

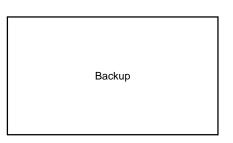
Short term increased cost for consumer

Possible long term cost increase for consumer

Increased energy demand from heavy industry

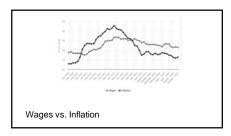
82 83 84








85 86 87






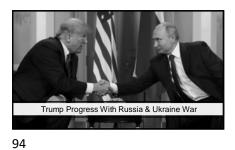


88 89 90

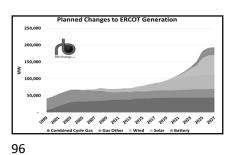




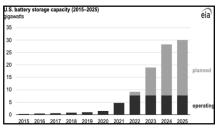









4 95





97 98